

## 5|X FYWY]jYX

Throughout the instructions, the word "received" refers to financial aid that was awarded to, and accepted by, a student. This amount may differ from the aid amount that is disbursed to a student.

# =bhYfUWh]jY 9X]hg UbX 9ffcf AYggU[Yg

The SFA component contains interactive edits that will check for blank fields, invalid values, or values that fall outside expected ranges. Some error messages will require you to confirm or explain the values that you entered. Some error messages are fatal and will require you to contact the IPEDS Help Desk for resolution.

### 7cbhYlh 6clYg

You will find optional text boxes throughout the SFA component. Context boxes allow you to provide more information about the data you enter. Note that some of these context boxes will be made available to the public on College Navigator, so make sure that the information you enter can be understood easily by students, parents, and the general public.

### FYgc i fWYg.

To download the survey materials for this component: Survey Materials

To access your prior year data submission for this component: Reported Data

If you have questions about completing this survey, please contact the =D98G <Y'd 8Yg\_Uh %!,++!&&)!&)\*,.

Institution: Great Basin College (182306)
User ID: p1823064

DUfh 5 ! 9ghUV']g\ Mc if ; fc idg
Part A establishes the number of students in various groups. Note that the numbers on this screen will be carried



Institution: Great Basin College (182306)

User ID: p1823064

# DUfh 6 ! 9bhYf : ]bUbW]U` 5]X 5Vcih ; fcid %

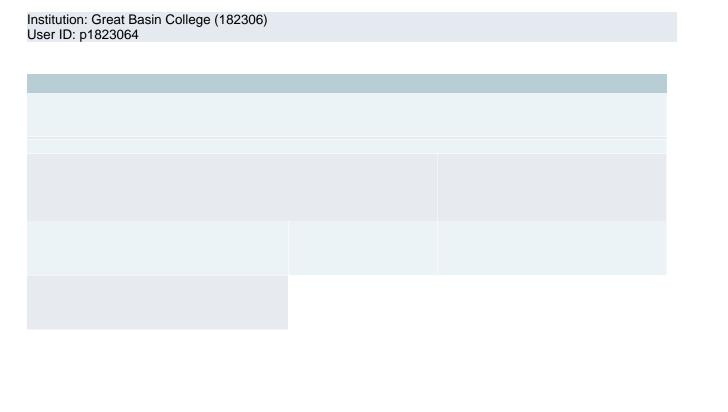
Group 1 students are all undergraduates enrolled in Fall 2009.


For this part, report:


- Financial aid received by Group 1 students from all sources: the federal government, state/local government, the institution, and other sources known to the institution
- Financial aid received by Group 1 students at any time during the <u>full aid year</u> (academic year 2009–10)

|                           | 2009–10)                              |   |                           |                                 |  |
|---------------------------|---------------------------------------|---|---------------------------|---------------------------------|--|
|                           | fields below, report the type of aid. | number of Group 1 students an                           | d the total amo           | unt of aid received by these st | udents for   |
|                           | a Uh]cb Zfca DUfh 5.                  |   |                           | :U`` &\$\$-                     | :U``&\$\$,   |
| ; <b>fc i</b> :<br>All un |                                       |   |                           | 3,647                           | 'ž(''*   |
|                           | FIV II JV                             | November of students in a failal                        | Davasatasa af             | Total amount of aid received    | A  |
|                           | 5]X HmdY                              | Number of students in ; fcid % receiving aid in 2009-10 | students<br>receiving aid | by ; fcid % in 2009-10          | Average<br>amount of aid<br>received by<br>students in<br>; fc i d % |
|                           |                                       |   |                           |                                 |  |
|                           |                                       |   |                           |                                 |  |
|                           |                                       |   |                           |                                 |  |
|                           |                                       |   |                           |                                 |  |
|                           |                                       |   |                           |                                 |  |
|                           |                                       |   |                           |                                 |  |
|                           |                                       |   |                           |                                 |  |
|                           |                                       |   |                           |                                 |  |









Institution: Great Basin College (182306) User ID: p1823064



| HchU` [fUbh cf gW\c`Ufg\]d U]X Zfca h\Y ZYXYfU` [cjYfbaYbhž ghUhY#`cWU` [cjYfbaYbhž cf h\Y ]bgh]hih]cb fYWY]jYX Vm ghiXYbhg ]b ;fcid '" 91W`iXY ch\Yf gcifWYg cZ [fUbhg"  | 617,084 | 250,843 | 160,435 |
|---|---------|---------|---------|
| \$( 5 jYfU[Y hchU` [fUbh UbX gW\c`Ufg\]d U]X Zfca h\Y ZYXYfU` [cjYfbaYbhž ghUhY#`cWU` [cjYfbaYbhž ghUhY#`cWU` [cjYfbaYbhž cf h\Y]bgh]hih]cb fYWY]jYX Vm ghiXYbhg ]b; fcid' (WU`Wi`UhYXL" H\]g jU`iY ]g WU`Wi`UhYX ig]b[h\Y Zc``ck]b[Zcfai`U.08\$'#8\$%Q | 3,197   | 2,951   | 2,766   |

Mci a Um igY h\Y gdUWY VY`ck hc dfcj]XY WcbhYlh Zcf h\Y XUhU mci'jY fYdcfhYX UVcjY"

A new reporting methodology reclassifies scholarships from Tribes as local government rather than as state or private sources. In addition, accepted aid is reported now rather than disbursed aid as reported previously.

Institution: Great Basin College (182306)

User ID: p1823064

#### DUfh 9 ! 9bhYf : ]bUbW]U` 5]X 5Vcih ; fcid (

Group 4 students are full-time, first-time degree/certificate-seeking undergraduates enrolled in Fall 2009 who paid the in-state or in-district tuition rate and received Title IV federal student aid, including federal grants or federal student loans.

Title IV federal student aid includes the following:

- Federal Pell Grant, Federal Supplemental Educational Opportunity Grant (FSEOG), Academic Competitiveness Grant (ACG), National Science and Mathematics Access to Retain Talent Grant (National SMART Grant), Teacher Education Assistance for College and Higher Education (TEACH) Grant
- Federal Work Study
- Federal Perkins Loan, Subsidized Direct or FFEL Stafford Loan, and Unsubsidized Direct or FFEL Stafford Loan

For this part, report:

• Dollar amounts for grants and scholarships from the federal government, state/local government, or the institution. Do not include grants or scholarships from private or other sources (e.g., Rotary Club Scholarships) and do not include loan or Federal Work Study dollar amounts.

**&\$\$-!&\$**%\$

**&\$\$**,!**&\$\$**-

**&\$\$+!&\$\$**,

• Financial aid received by Group 4 students at any time during the full aid year (academic year 2009–10).

The information you report in this part will be used in Part G to calculate institutional net price by income level.

In the fields below, report the number of Group 4 students and the total amount of aid received by these students with each type of living arrangement.

|                          | Zfca DUfh 5.   |   |    |  |  |
|--------------------------|--|---|----|--|--|
| Title IV fe<br>(This nun | in Group 2, those paying the in-state or in-district tuition rate who received deral student aid.  aber is carried forward from Part A, Line 04.)  ber is carried forward from Part A, Line 04.)  because the content of |   | 35 |  |  |
| \$&U"                    | On-campus  | • |    |  |  |
| Ψασ                      | <u>On campus</u>   |   |    |  |  |
| \$&V"                    | Off-campus (with family)   |   |    |  |  |
|                          |  |   |    |  |  |
|                          |  |   |    |  |  |
|                          |  |   |    |  |  |
|                          |  |   |    |  |  |
|                          |  |   |    |  |  |
|                          |  |   |    |  |  |
|                          |  |   |    |  |  |
|                          |  |   |    |  |  |
|                          |  |   |    |  |  |
|                          |  |   |    |  |  |
|                          |  |   |    |  |  |
|                          |  |   |    |  |  |
|                          |  |   |    |  |  |

Institution: Great Basin College (182306)

User ID: p1823064


DUfh: ! BYh Df]WY 7U`Wi`Uh]cb Zcf; fcid'

; fcid'ghiXYbhg UfY U`Zi``lh]aYž Zjfgh!h]aY XY[fYY#WYfh]Z]WUhY!gYY\_]b[ibXYf[fUXiUhYg Ybfc``YX ]b:U`` &\$\$-k\cdU]X h\Y ]b!ghUhY cf ]b!X]ghf]Wh hi]h]cb fUhY UbX fYWY]jYX [fUbh cf gW\c`Ufg\]d U]X Zfca h\Y ZYXYfU` [cjYfbaYbhž ghUhY#`cWU` [cjYfbaYbhž cf h\Y ]bgh]hih]cb"

The following net price calculation is based on information that your institution reported in the Institutional Characteristics component and the Student Financial Aid component.

For more information about the data your institution reported in the Institutional Characteristics component, please contact your institution's IPEDS Keyholder.

|      | tact your mattation an EDO Reynolds   |                                   | <b>&amp;\$\$-!&amp;\$</b> %\$ | <b>&amp;\$\$</b> ,! <b>&amp;\$\$</b> - | <b>&amp;\$\$+!&amp;\$\$</b> , |
|------|---------------------------------------|-----------------------------------|-------------------------------|--|-------------------------------|
|      | 7cadcbYbhg cZ Wcgh cZ UhhYbXUbW       |                                   | 0.040                         | 4 000                                  | 4 700                         |
|      | Published tuition and required fees ( | lower of in-district or in-state) | 2,010                         | 1,920                                  | 1,763                         |
|      | Books and supplies                    |                                   | 1,400                         | 1,400                                  | 1,400                         |
| \$'" | Fcca UbX VcUfX UbX ch\Yf YIdYb        |                                   | <b>-</b>                      | = 000                                  | <b>-</b>                      |
|      | \$'U"                                 | On campus                         | 5,990                         | 5,990                                  | 5,800                         |
|      | \$'V"                                 | Off-campus (with family)          | 2,700                         | 2,700                                  | 2,600                         |
|      | \$'W"                                 | Off-campus (not with family)      | 8,500                         | 8,500                                  |                               |
|      |                                       |                                   |                               |  |                               |
|      |                                       |                                   |                               |  |                               |
|      |                                       |                                   |                               |  |                               |
|      |                                       |                                   |                               |  |                               |
|      |                                       |                                   |                               |  |                               |
|      |                                       |                                   |                               |  |                               |
|      |                                       |                                   |                               |  |                               |
|      |                                       |                                   |                               |  |                               |
|      |                                       |                                   |                               |  |                               |
|      |                                       |                                   |                               |  |                               |
|      |                                       |                                   |                               |  |                               |
|      |                                       |                                   |                               |  |                               |
|      |                                       |                                   |                               |  |                               |
|      |                                       |                                   |                               |  |                               |
|      |                                       |                                   |                               |  |                               |



Institution: Great Basin College (182306) User ID: p1823064

| nstitution: C | Great Basin      | College (18              | 2306)  | User ID: p1823064 |
|---------------|------------------|--------------------------|--|-------------------|
|               |                  |                          |  |                   |
|               |                  |                          |  |                   |
|               |                  |                          |  |                   |
| 1             | Row: 6<br>Col: 3 | Screen<br>Entry          | The Number of full-time, first-time degree/certificate-seeking undergraduates reported here is not within the expected range when compared to what was reported for the value on last year's Student Financial Aid component. Please explain | Explanatio        |
| Reason:       | This num         | ber is from              | last year's fall enrollment  |                   |
| 2             | Row: 7<br>Col: 4 | Screen<br>Entry          | The calculated percer who received any expected range year's value   |                   |
|               |                  | porting me<br>previously |  |                   |
| 3             | Row: 7<br>Col: 4 | Screen<br>Entrv          |  |                   |
| Reason:       |                  |                          | thodology uses accepted aid rather than and this has increased the overall number  |                   |
|               |                  |                          |  |                   |
|               |                  |                          |  |                   |
|               |                  |                          |  |                   |



| NEASUII. |                                     |   | ents who received Pell grants and the am<br>tly over last year.   | ount of each                      | Pell gran |
|----------|-------------------------------------|---|---|-----------------------------------|-----------|
| 6        |                                     |   | The average amount of this aid type is outside the expected range when compared to last year's value. Please check the values reported for the number of students and the total amount of aid received, and fix or explain. | Explanation                       | Yes       |
| Reason:  |                                     |   | ents who received Pell grants and the am<br>tly over last year.   | ount of each                      | Pell gran |
| 7        | Row: 11<br>Col: 4                   | Screen<br>Entry                         | The number entered is outside the expected range when compared with the prior year's value. Please explain.   | Explanation                       | Yes       |
| Reason:  | governme<br>accepted                | ent rather<br>aid is repo               | thodology reclassifies scholarships from than as from state, institutional, or privalented now rather than disbursed aid as re he overall numbers.  | te sources. In                    | addition  |
|          |                                     |   |   |                                   |           |
| 8        | Row: 10<br>Col: 4                   | Screen<br>Entry                         | The number entered is outside the expected range when compared with the prior year's value. Please explain.   | Explanation                       | Yes       |
|          | A new rep<br>government<br>accepted | Entry  porting meant rather aid is repo | expected range when compared with   | Fribes as local<br>te sources. In | addition  |