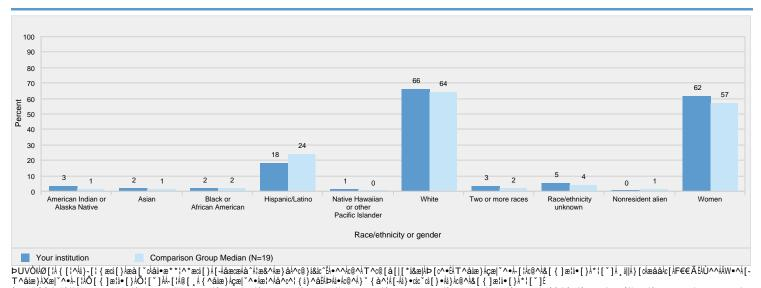
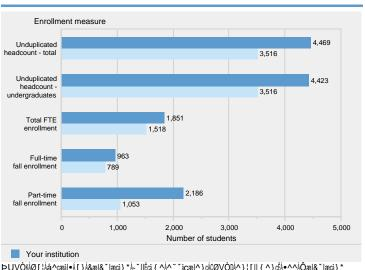


Figure 1. Percent of all students enrolled, by race/ethnicity, and percent of students who are women: Fall 2015



Unduplicated 12-month headcount of all students and of undergraduate students (2014-15), total FTE enrollment (2014-15), and full- and part-time fall enrollment (Fall

2015)



 DUVÒKAØ[!¼å^cæi]•Á[}¼&æl&*|æci}**+**||Ēci {^Á^``içæ|^}ck¢ØVÒDÁ^};|[||{^}cÉh•^^¼Ôæ|&*|æci}*
 @VO\A}\c@^\T^c@[a[[[*i&æ|AÞ]c^•£kV[cæ|A@^æ&&[*]c£lØVO£kæ}&A-*|[£æ}AA]æic£id{^\\æ|| ^}![||{^}c\a}\a^!\a]c@\`}a^!*!æå`æc^\\æ}A\][•c\a&&&@|æ*'|^æc^\\•c*a^}c•£\.@^}\\æ]]|i&æa|^£ D\a*-\c@^\\} {a^!\a[-\a}\ecc`ca[}•\a}\c@^\&[{]æ!a*-[}**![*]E

ÙUWÜÔÓkWÈÙĖĬÔ^jæic {^}ól [-kÓà*&æái[}kÞæái[)ækÒ^}c^\k-[!kÒà*&æái[}kDæái€æái] Q} ùDFRæc^àhÚ[•c•^&[}àæ;'*kÒà*&æá[}kÖæcæhÙ^•c^ {kQùÓÖÙNKIØæ||kG€FfEkFGE{[}c@ O};[||{^}ok&[{]]}^}okæ}àkÜ]!i}*kG€FfEkØæ||kÒ};[||{^}ok&[{]]}^}c

Number of degrees awarded, by level: 2014-15

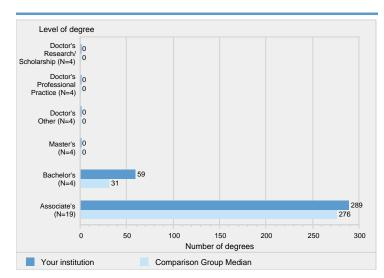
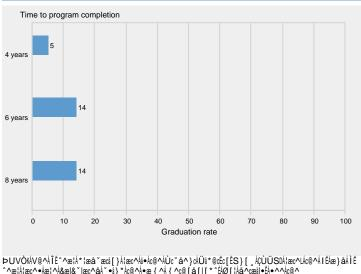


Figure 12. Bachelor's degree graduation rates of full-time, first-time degree/certificate-seeking undergraduates within 4 years, 6 years, and 8 years: 2007 cohort



DUVÒKAV@^ÁÎĒ^œih*!æa*æai[}hiæc^hieh@^ÁlŪc*ā^}chÜi*®cĒc[ĒS}[_,kÇÙÜSDhiæc^ho@^AIĒkæ}āhÌĒ
^æih!æc^•hæ;^A&æj&*jæc^áh*•i}*hc@^Ai•&h@^Ai•C@[ā[[[**ĒkØ]ihā^cæij•Ēk•^^ho@^AI•Ehæ}āhìĒ
^œihiæc^•hæ;^A&æj&*jæc^áh*•i}*\c@^Ai*[-ki]•cœ`ā[}•iijhc@^Ak[{]æ!i•]h*![*]ĒhT^âiæ}•

T^c@[ā[[**i8æjhÞ[c^•ĒhÞæi*hc@^A]* { à*'h[-ki]•cœ`ā[}•iijhc@^Ak[{]æ!i•]}h*![*]ĒhT^âiæ}•
æi^Aj[ch'n][:c^áh-[!k&[{]æ!i•]}h*![*]•h_iœli^o+hc@æ}hc@;^Akç@_T^eE
UUWÜÖÒKHWĒŪĒhØ^]æ:c{^}ch[-ki]+b@æai[}æid]\$hDæai[}æid]*hÜcæd*ei&•Ē
0}c^**iæc^âk]*Uæc^•k&[}@i*Ac@^a&ædi[}hDæaeiU*•c^{ApQUŌÖŪRAYi}c^hkG€FIĒFĪĒhG€€Ā
Ō!æá*æd[}hUæc^•k&[{]]}^}c

Figure 13. Graduation rates of full-time, first-time degree/certificate-seeking undergraduates within 150% of normal time to program completion, by race/ethnicity: 2009 cohort

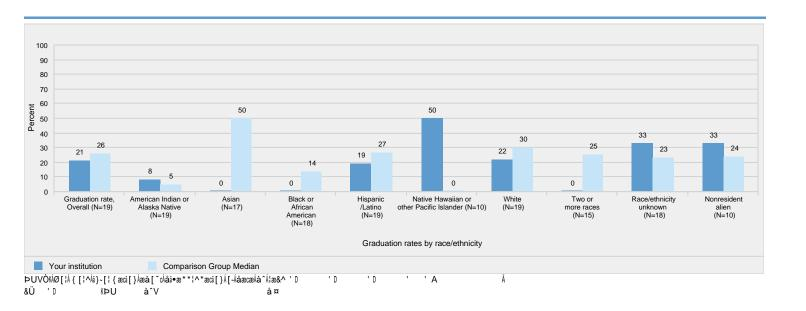
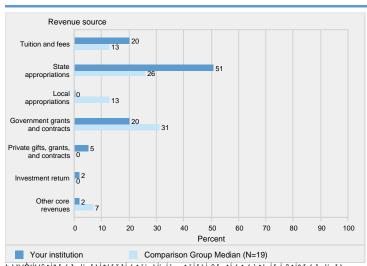
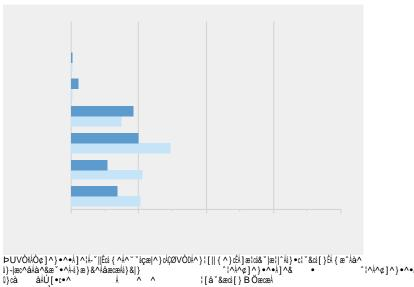


Figure 14. Percent distribution of core revenues, by source: Fiscal year 2015

Figure 15. Core expenses per FTE enrollment, by function: Fiscal year 2015



PUVÒKIV@^\&[{] æii* [} k*: [] Å { ^âiæ} } ki*-Åæ*-^Å[] &c[•^\& { ^ {a^:*, k_i - k_e} } } [] æii* [] æii* [] æii* [] å (^âiæ) &a*-Å[] &cle [•^\& { ^ {a^:*, k_i - k_e} } } [] æii* [] æii*



Great Basin College

METHO DO LO GICAL NO TES

Overview

V@ā•Á¦^][|chā•Áaæ•^åh[}Aaæcæh•`]]|ā^åhà^hi}•cāc`cā[}•hc[húÚÒÖÙhà`;ā}*hc@^hG€FÍĒFÎhāæcæh&[||^&cā[}h^^æ¦ÉhÜ^•][}•^hkæc^•h^¢&^^å^åhJJĀh-[! {[•ch•`;ç^^•ÉhÖ^cæi|^åh'^•][}•^hcæà|^•hæ¦^hi}&|`å^åhi}AúÚÒÖÙhØā!•chŠ[[\h!^][;c•hæch@cc]kDB}&^•É*[çD]`à•^æ¦&@B*^c]`à&æc•Éæ•]Ñ•iåM€F€É

Use of Median Values for Comparison Group

V@^Áçæ|`^Á-[¦Ác@^Á&[{]æ¦å•[}Ái}•cāc`cā[}Ái•Á&[{]æ¦^åÁc[Ác@^Á.{^ååæ}Áçæ|`^Á-[¦Ác@^Á&[{]æ¦å•[}Á*¦[`]Á-[¦Á^æ&@Á•cæcā•cå&Ái}&|`å^åÁi}Ác@^Á-ā*`¦^ÈÁo-{[!Ác@æ}Á[}^Ai•cæcā•cå&Ái•Á];^o^}c^åÁi}AæA-ā*`¦^ÈÁo-Aæ|^Áå^c^!{ā}^åÁ•^]æ¦æc^|^Á-[¦Á^æ&@Ái}åå&æc[!Á[!Á•cæcā•cå&Ái T^ååæ}•Aæ|^Á}[c
!^][!c^åÁ-[!Á&[{]æ¦å•[}Á*![`]•Á¸àc@Á-^_^!Ác@æ}Ác@!^^Áçæ|`^•ÉÁY@^!^Á]^!&^}cæ*^Áåå•cäà`cā[}•Áæ!^Á]!^•^}c^åÉA {^ååæ}Áçæ|`^•Á {@ååA}c[
F€€ÃÈÁV[Áæ&&^••Áæ|}Ac@^ÁåæcæÁ`•^åÁc[Á&!^æc^Ác@^Á-ā*`!^•Áā}&|`å^åÁi}Ác@ā•Á!^][!cÊÁ*[Ác[Á±W•^Ác@^ÁÖæcæqÁ][!cæ|Á[}Ác@^ÁQÚÒÖÙÁ¸^à•āc^
Ç@cc]KÐÐ}&^•È^åÈ*[çÐā]^å•DÈ

Missing Statistics

Q-ÁæÁ•cæcå•cå&Áå•Á}[cÁ¦^][¦c^åÁ-[¦Á^[ˇiÁā}•cãcˇcā[}ÉÁc@^Á[{ā••ā[}Áā}åå&æc^•Ác@æcÁc@^Á•cæcá•cã&Áå•Á}[cÁ¦^|^çæ}cÁc[Á^[ˇiÁā}•cācˇcā[}Áæ}āÁc@^ÁåæcæÁ¸^!^Á}[c &[||^&c^åÉÁÞ[cÁæ||Á}[c^•Á{æ^Áà^Áæ]]|ā&æà|^Ác[Á^[ˇ!Á!^][¦cÉ

Use of Imputed Data

Œ||ÁOÚÒÖÙÁåæcæÁæ¦^Á•`àb^&cÁc[Áã {] `cæcá[}Á-[¦Ác[cæ|ÁÇã}•các`cá[}æ|DÁæ}åÁ]æ¦cáæ|ÁÇác^{DÁ}[}¦^•][}•^ÈÁC-Á}^&^••æ¦^ÊÁã {] `c^åÁçæ|`^•Á¸^¦^Á`•^åÁc[];^]æ!^Á^[`!Á!^][¦cĒ

Data Confidentiality

QÚÒÖÙÁåæcæÁæ¦^Á} [cÁ& [||^&c^åÁ~}å^!ÁæÁ]|^å*^Á[-Á& [}~ãå^}cãæ|ãc^È

Disaggregation of Data by Race/Ethnicity

Y@^}kæ]]|i&æà|^Êh•[{^h•cæci•ci&•kæ|^håi•æ**!^*æc^åhà^h!æ&^D^c@}i&ic^ÈhÖæcæhåi•æ**!^*æc^åhà^h!æ&^D^c@}i&ic^h@æç^hà^^}h!^][!c^åh~•i}*hc@^FJJÏhU--i&^h[-hTæ}æ*^{^}ch@æç^hà*^}hl^][!c^åh~•i}*hc@^FJJÏhU--i&^h[-hTæ}æ*^{^}ch@æc^*[!i^•h&æc^*[!i^•h&æc^*[!i^•h&æc^*]hæa[`chc@^h!æ&^D^c@}i&ic^h@æc^*[!i^•h&æ]hà^h-[`}åhæc@cc]KDB}&^•E^åE*[çBi]^å•B!^i&B!^•[`!&^Eæ•]E

Cohort Determination for Reporting Student Financial Aid and Graduation Rates

Ùcˇå^}cÁ&[@[!c•Á-[!Á!^][!cå}*ÁÙcˇå^}cÁØå}æ}&āæ|ÁŒåäÁæ}åÁÕ¦æåˇæcá[}ÁÜæc^•ÁåæcæÁæ¦^Áàæ•^åÁ[}Ác@^Á!^][!cå}*Ác^]^Á[-Ác@^Áå}•cácˇcá[}ÈÁØ[! ã}•cácˇcá[}•Ác@æcÁ!^][!cÁàæ•^åÁ[}Áæ&æå^{ã&Á^œ¦Á¢c@[•^Á[]^!æcá}*Á[}Á•cæ}åæ!åÁæ&æå^{ã&Ac^!{•DÉA•cˇâ^}cÁ&[ˇ}c•Áæ}åÁ&[@[!c•Áæ!^Áàæ•^åÁ[} -æ||Ác^!{AæcœÉÁÙcˇå^}cÁ&[ˇ}c•Áæ}åÁ&[@[!c•Á-[!Á]![*!æ{Á!^][!c^!•Á¢c@[•^Ác@æcÁa[Á}[cÁ[]^!æc^Á[}Á•cæ}åæ!åÁæ&æå^{ã&Ác^!{•DÁæ!^Áàæ•^åÁ[} ˇ}åˇ]|ã&æc^åÁ&[ˇ}c•Á[-Á•cˇå^}c•Á^}![||^åÁåˇ!å}*ÁæÁ-ઁ||ÁFGÉ{[}c@Á]^!ā[áÈ

Student Enrollment

ØVÒÁÒ};[||{^}c

V[cæ|ÁÒ}c^¦ã} *ÁW}å^!*!æå ~æc^ÁÙc ~å^}c•

V[cæ|Å^}c^!å}*Á•cˇå^}c•Áæ;^Å•cˇå^}c•ÁæcÅc@^Áˇ}å^!*!æåˇæc^Á|^ç^|ÉÁà[c@Á-ˇ||ÉÁæ}åÁ]æ;cĒcā{^ÉÁ}^¸Ác[Ác@^Áā}•cācˇcā[}Åā}Åc@^Á-æ||Ác^!{ÁÇ[;Ác@^Á];ā[; • `{{^;Ác^;{Á}_@[Á;^cˇ;}^åÁá}Ác@^Á-æ||DÉÁV@ā•Áā}&|¸å^•Áæ||Á-ā;•cĒcā{^Á`}å^!*!æåˇæc^Á•cˇå^}c•ÉÁ•cˇå^}c•Ác!æ}•-^!iā}*Ái}c[Ác@^Ái}•cācˇcā[}ÁæcÃc^ *}å^!*!æåˇæc^Á|^ç^[ÉÁæ}åÁ}[]Éå^*;^^B&^;cāa&æc^E•^^\ia}*Aˇ}å^!*!æåˇæc^•Á^}c^!ā}*Ác@^Á-æ||ÉÁU}|^Áå^*;^^E*!æ}cā}*ÉÁæ&æå^{i&Á^^æ;Á;^][;cā}*i}*eācˇcā[}•Á];[Çāå^Ác[cæ|Á^}c^!ā}*Á•cˇå^}cÁæcæĚ

Charges and Net Price

΍^;æ*^ÁQ} •cāc ˇcā[}æ|ÁÞ^cÁÚ;å&^

Ø[¦kc@^h]`¦][•^h[-kc@^hQÚÒÖÙh¦^][¦ci}*Éhæiåhæ¸æ¦å^åh!^-^¦•hc[h-ā}æ}&iæ|hæiåhc@æch¸æ•hæ¸æ¦å^åhc[Éhæ}åhæ&&^]c^åhà^Éhæh•c`å^}cÈhV@i•hæ{[`}c {æ^håi--^¦h-¦[{hc@^hæiåhæ{[`}chc@æchi•håi•à`¦•^åhc[hæh•c`å^}cÈ

Retention and Graduation Rates

Õ/æå ~æå [}ÁÜæc^•Áæ }åÁV/æ } •~^;Ë [~cÁÜæc^

Ü^c^}cã[}ÁÜæc^∙

Finance

Ô[¦^ÁÜ^ç^} `^•

Croat Pasin Collogo