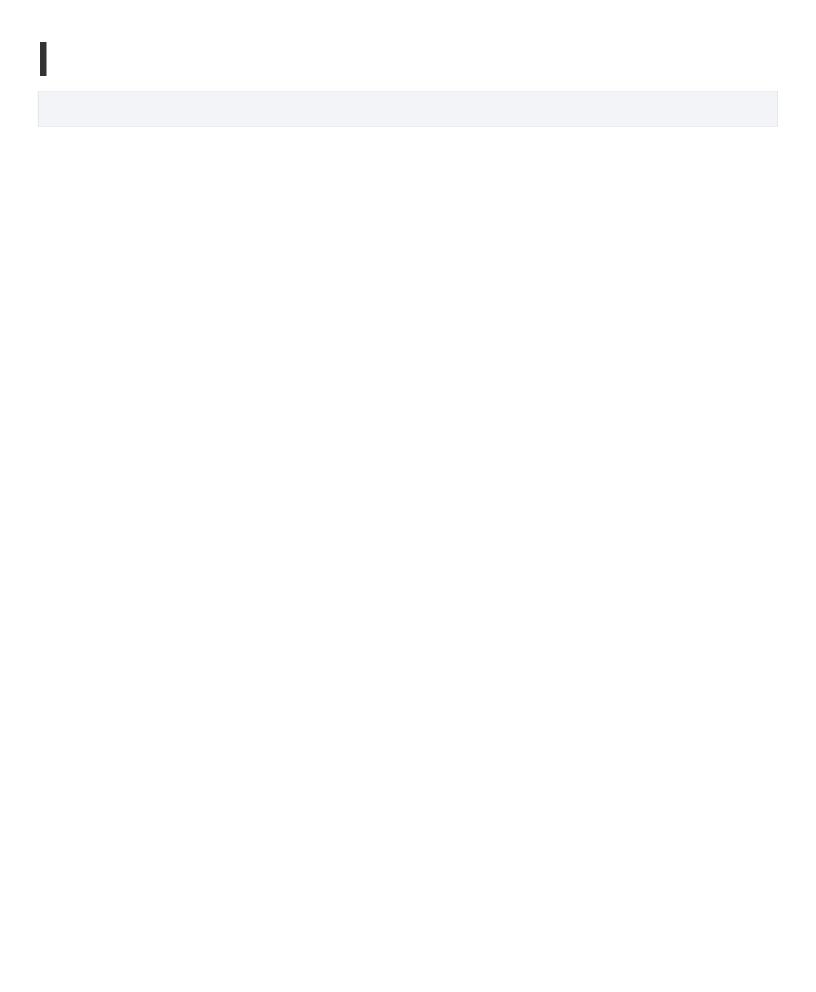
IPEDS Data Collection System



Part Selection

Part A - Fall Enrollment for Full-Time Undergraduate Students

`3,/*4&3-,2(,/<-)&\$3(-\$: -\$/3f(<u>/I_@\$2*,2**,&%/,-\$3</u>0<u>',2-&</u>,/,,2(,/<5@/F&,>žQŽ=Ž= _____<u>I__/fi[I_B</u> <u>IZT_Z</u> * fIi_fi**

- •
- •
- •

J &3

		Degree/ce	ertificate-seeking		Non-degree/	Total,
Enrolled for <u>credit</u>	<u>First-time</u>	<u>Transfer-in</u> (non-first-time entering)	Continuing/ Returning	Total degree/certificate- seeking	non-certificate- seeking	<u>Full-time</u> <u>undergraduate</u> students
Nonresident alien	0					

Part A - Fall Enrollment by race/ethnicity and gender

`3,/**4&3-_2(_/<-)&\$\$(-\$: -\$∕3H(<u>/1_@\$2*_2**,&%/,-\$</u>30<u>'2-&</u>,/,_2(_/<5@/F&,_>žQŽ=Ž=

_____Ž____<u>fifl </u>¥ <u>kŽfl` Ž″</u>_ Ž' ~~ flı fi'''

•

J &3

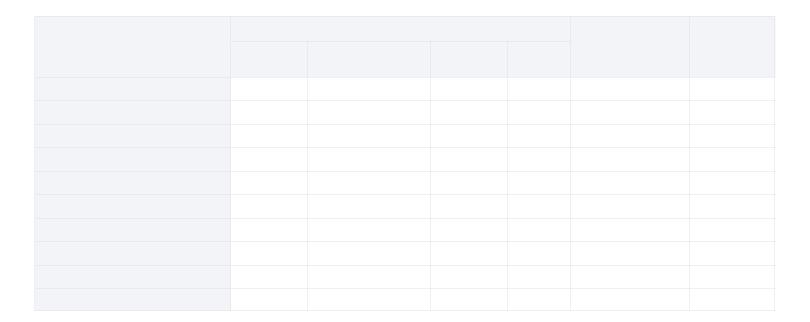
	Degree/certificate-se	eeking	Non dograa/	TotalN
Students enrolled for <u>credit</u>			Non-degree/ non-certificate-seeking	

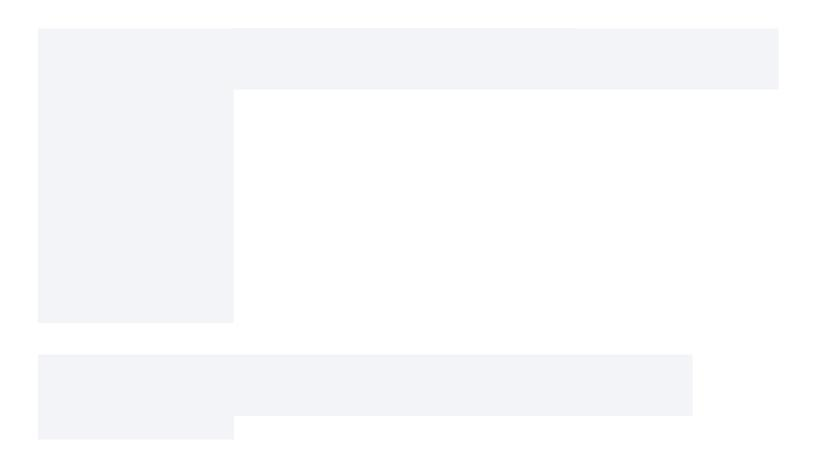
Part A - Fall Enrollment by race/ethnicity and gender

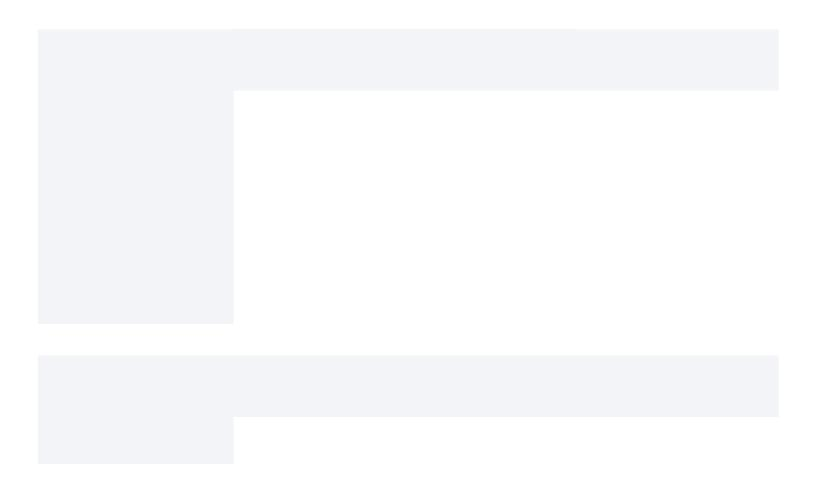
` 3, / **4 &3-, 2(, / <-) & \$(-\$: -\$' 3θ, <u>/ Ι_@\$2*, 2**, &%/, -\$</u>30<u>,' 2-&</u>, /, , 2(, / <5@/ F &, >ž QŽ=Ž=

_____Ž____<u>`fiflı b</u>i <u>kZfl` Z´´ı</u> Z' ^~ flı fi'''

•







Part A - Fall Enrollment for Part-time Undergraduate Students

`3, / **4 &3-, 2(, / <-) &\$3(-\$: -\$/ 3(1, <u>/ | @2*, 2**, 8%/, -\$3</u>0<u>, '2-&</u>, / , 2(, / <5@/F&, >žQŽ=Ž= <u>#ŽĽ^{***}, / fifu b</u> <u>tŽfi' Ž'i </u>∄ ^{***} fi fi'''

- •
- •
- •

Part A - Fall Enrollment by race/ethnicity and gender `3,/**4 &3-.2(./<-) &\$(-\$: -\$/3€).

Part A - Fall Enrollment by race/ethnicity and gender

`3,/**4&3-_2(_/<-)&\$\$(-\$: -\$∕3H(<u>/1_@\$2*_2**,&%/,-\$</u>30<u>'2-&</u>,/,_2(_/<5@/F&,_>žQŽ=Ž=

<u>#ŽŁ´´´´` ı `fiflı k</u> k<u>Zfl` Z´´ı </u>Z' ´´ flı fi´'''

•

٠

J &3

	Degree/certificate-se	Non-degree/		
Students enrolled for credit			Non-degree/	



Part A - Fall Enrollment by Distance Education Status

5<-)/(&(-: ' &3-(*exclusively* &3,/ **&' \$\$,' \$(-23@&&' : @2-\$(3,@/: , (&(G, &//, -_-) &3: 4 F&, -) 2-2, &8

		<u>Undergraduate</u> Students		
		Degree/certificate-seeking	Non-degree/non-certificate-seeking	
Located in	NV			

Part A - Fall Enrollment Summary

12**,^{*} 3, / **4 &3-,[″] : 4 4 2, B

J &3

Students enrolled for credit	Total full-time students	Total part-time students	Grand total, all students
Nonresident alien	0	0	0
Hispanic/Latino	96	159	255
American Indian or Alaska Native	8	8	16
Asian	7	32	39
Black or African American	18	53	71
Native Hawaiian or Other Pacific Islander	6	6	12
White	238	516	754
Two or more races	13	29	42
Race and ethnicity unknown	22	59	81
Total men	408	862	1,270

K/4&3

Students enrolled for credit	Total full-time students	Total part-time students	Grand total, all students
Nonresident alien	0	1	1
Hispanic/Latino	137	386	523
American Indian or Alaska Native	24	42	66
Asian	7	75	82
Black or African American	27	127	154
Native Hawaiian or Other Pacific Islander	5	16	21
White	391	1,021	1,412
Two or more races	28	89	117
Race and ethnicity unknown	35	91	126
Total women	654	1,848	2,502
Grand Total (men+women)	1,062	2,710	3,772

Part A - Fall Enrollment - Summary by race/ethnicity

12**_`3,/**4 &3-_`L/-2*(

J &3

Students enrolled for credit	Total full-time students	Total part-time students	Grand total, all students
Nonresidentalien	0	0	0
Hispanic/Latino	1	0	1
American Indian or Alaska Native	1	0	1
Asian	0	0	0
Black or African American	0	0	0
Native Hawaiian or Other Pacific Islander	0	0	0
White	7	3	10
Two or more races	0	0	0
Race and ethnicity unknown	0	1	1
Total men	9	4	13

K/4&3

Students enrolled for credit	Total full-time students	Total part-time students	Grand total, all students
Nonresidentalien	0	0	0
Hispanic/Latino	4	4	8
American Indian or Alaska Native	0	2	2
Asian	0	1	1
Black or African American	0	1	1
Native Hawaiian or Other Pacific Islander	0	1	1
White	8	10	18
Two or more races	1	1	2
Race and ethnicity unknown	0	1	1
Total women	13	21	34
Grand Total (men+women)	22	25	47

Part B - Fall Enrollment by Age and Gender for Full-time Undergraduate Students

`3,/**4&3-_2(_/<-)&\$\$(-\$: -\$/3H<u>//I_@\$2*-2**,&%/,-\$</u>30<u>'_2-&</u>/,_2(_/<5@/F&,_>žQŽ=Ž=

/%\$/32*

Age	Eull-time Undergraduate Students		
	Men	Women	
Under 18	43	78	
18-19	153	181	
20-21	50	72	
22-24	41	77	
25-29	42	82	
30-34	34	57	
35-39	19	51	
40-49	23	37	
50-64	3	19	
65 and over			
Age unknown/unreported	0	0	
Total full-time undergraduate students (from part A)	408	654	

Part C - Screening Question

* \$_23B/<B/: , <u>E_(-!-\$4 & ' &0, &&/#&, -\$ @2-&! (&&A\$20: 3' & 0, 2': 2-& (</u>-: ' &3-(fj &%/, -&' \$3_ 2, -N! &3, /*7 \$) \$3_Z(4 / 3-) (/<0, 2': 2-\$30) \$) (@) //*/, , &@&\$6\$30,-) & O * D

0

۲

Part C - Residence of First-time Undergraduates

[−] 3, / **4 &3-_2(,/<-) &\$3(-\$: -\$/3(<u>1,/1,@2*,2**,8%/,-\$3</u>0<u>,'2-&</u>,/, 2(,/<5@/F&, >žQŽ=Ž= 2-,*82(-,/3&

Part C - Residence of First-time Undergraduates

`3,/**4&3-_2(_/<-)&\$3(-\$: -\$/3((_/__@2*_2**,&%/__\$20<u>'2-&</u>/, 2(_/<5@/F&, >žQŽ=Ž=

Part E - First-time Bachelor's Cohort Retention Rates (Full-time)

 $\underline{? \&-\&3-\$/3 ? 2-\&(.!,1: *!-\$4 \&G1\$(-!-\$4 \&C2@) \&*/, I(1; /)/, -.</4 \ .12**, \check{Z} => 0$

Include only

students in this cohort.

- Determine the full-time cohort using Fall 2019 status (e.g., if a student was full-time in Fall 2019, report them in the full-time cohort regardless of their Fall 2020 status).
- If there are no students to report in the cohort, enter zero. Do not leave the field blank.
- Report in the exclusions box (line E2a) the number of students from the cohort who left the institution for any of the following reasons: died or were totally and permanently disabled; to
- serve in the armed forces (including those called to active duty); to serve with a foreign aid service of the Federal Government (e.g., Peace Corps); or to serve on official church missions.
 Report in the inclusion box (line E2b) first-time bachelor's-seeking study abroad students who were excluded from the first-time cohort (line E1) but who have re-enrolled at the institution their second year.

FULL-TIME, FIRST-TIME BACHELOR'S COHORT RETENTION:			Prior year data (Fall 2018 cohort)	
E1 Full-time, first-time Fall 2019 bachelor's cohort	22		39	
E2a Exclusions from the Fall 2019 cohort	0		0	
E2b Inclusion to the Fall 2019 cohort	0		0	
E3 Adjusted Fall 2019 cohort (line E1-E2a + E2b)	22		39	
E4 Students from Fall 2019 cohort still enrolled as of Fall 2020	16		22	
E5 Full-time, first-time Fall 2019 bachelor's cohort retention rate (line E4 / line E3)	73	%	56	%

۲

Part E - First-time Bachelor's Cohort Retention Rates (Part-time) <u>?&&&3-\$'3?2-&(_1`2,-1-\$4 &G1\$(-1-\$4 &C2@) &*/, (f); /)/,-</4_12**Ž=></u>0

Include only

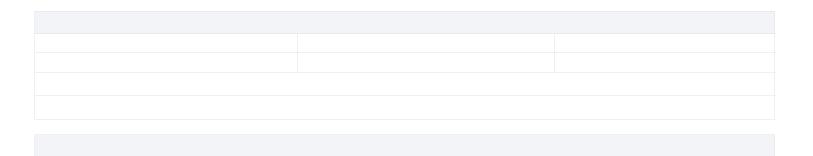
Part F - Student-to-Faculty Ratio

″-: ' &3-!-/!12@ *-Bृ?2-\$∕

0

Prepared by

- •



Summary 12**.` 3,/ **4 &3-.~: ,6&B.~: 4 4 2,B



Edit Report

Fall Enrollment

Source	Description	Severity	Resolved	Options			
Screen: Part A - Fall Enrollment for Full-Time Undergraduate Students							